# YEAR 3

# FROM -





## **ABOUT THIS PACK**

This teaching resource pack has been handpicked by the Teach Starter team to include a range of resources that can be completed at home by children with the assistance of their parents or guardians.

The pack includes resources covering the key learning areas of English, Maths and Science, along with some additional craft and mindfulness activities - all for free!

In the rare event of a school closure or if a student needs to work remotely, this pack can be sent home with students or passed on directly to parents and guardians digitally to allow for students to complete the work with minimal preparation and supervision.

The pack is designed to allow for non-teachers to understand and implement the activities in a home environment without requiring additional resources found in a classroom. The pack can be completed digitally on a tablet/iPad or with pen and paper when printed.

#### For Teachers

#### Can I share this pack with parents, students and other teachers?

Of course! This pack has been created specifically for this purpose. Please feel free to share this pack digitally with your students, their parents or guardians, or other teachers.

You can share by copying the URL in the address bar of your browser, or simply clicking on the envelope icon above to send to an email address. You can also download the pack, and email the PDF document itself.

Please feel free to bundle this pack with your own home learning activities to extend or reinforce particular concepts for your students. You may also like to add specific activities such as reading, outdoor play, fine motor skills etc.

#### **For Parents**

#### How can I teach my child if their school closes?

By downloading this free resource pack, you will be equipped with a wide range of activities to share with your child while their school is closed.

We have ensured that this pack can be delivered by non-teachers by providing a helpful table of contents and activity overviews. All activities are age-appropriate and most will relate to work that your child has experienced in the classroom.

The activities can be completed in any order and have been selected to allow parents and guardians to easily implement them.

# YEAR 3

## **CONTENTS**

## **English**

## **Editing**

#### 2 x Editing Worksheets - Deep-sea Diving and Professor Fizz's Potion

Students are required to edit the pieces of text using the provided editing symbols and then re-write the text correctly. There are 20 errors in each piece of text.

#### Reading

#### 11 x Comprehension Worksheets

A comprehensive set of worksheets that cover a variety of comprehension skills. Students are required to read the text and answer the questions either in a workbook or using the sheet provided. There is a Crazy Creative Challenge for each comprehension skill that can be completed also.

#### **My Book Report Template**

Students can pick a recent text they have read and then complete this Book Report template. Three different versions have been provided.

#### Grammar

#### **Punctuation Sentence Challenge**

Students write a paragraph about a chosen topic. They should use at least one of each of the punctuation features provided in the punctuation boxes.

## Simple, Compound and Complex Sentences Worksheets

These 6 worksheets have been provided to allow students to work on their sentence development.

## Spelling

#### Word Work Grid - V1

Students use this grid of 15 activities when working with their spelling words. The activities can be completed using the provided templates or in a workbook.

#### Word Work Grid - V2

A second version has been provided to work with a new set of spelling words.

## Persuasive Writing

## **Persuasive Writing Stimulus - Zoos Are No Places for Animals**

Students are required to use the stimulus, which includes for and against arguments, to construct a persuasive text. A planning template and scaffolding sheet have also been provided to plan their ideas before they begin writing the persuasive text.

#### Narrative Writing

#### Narrative Writing Stimulus - "Caught You!"

Students are required to use the stimulus piece provided to write a narrative text. A narrative planning template has been provided to use before they begin writing.

#### **Maths**

## **Operations**

#### 1 x Colour Fun!

Students are required to find the answer to each multiplication sum and then colour that section the corresponding colour represented in the table provided.

#### Maths Word Problem Cards - Addition and Subtraction

Students can complete these word problem cards in their workbook.

#### Maths Activities

#### **Length - Which Plane Flies Best?**

In this investigation, the students imagine that they are entering a paper plane competition. They have designed three different paper planes and can't decide which one to enter in the competition.

#### **Pandora's Party Palace Maths Activity**

Students use these sixteen problem-solving task cards in association with the stimulus to work with money in a real-world context.

#### Science

#### My Ecological Footprint Worksheet

A worksheet which will have the students evaluate their family's activities and how they impact the environment.

#### **Spacecraft Design Task**

Students design, plan and make a spacecraft. A list of suggested materials are on the worksheet, but students can use anything they have available to them.

## Other

## Mindfulness

### **Mindfulness Colouring Sheet - Crab**

Students use this sheet when they require a brain break or at the end of the day.

#### The Cosmic Dance of the Sun, Earth and Moon.

Students create a model which demonstrates the interplay of the sun, planet Earth and the moon.

# Deep-sea Diving - Editing

## Add editing marks to text. There are 20 errors.

the deep-see diver looked nervously at the ocean around him One by one, waves crashed into the side of his rocking boat. in a few seconds, he was going to have to enter these dangerus waters. He anxiously put on his goggles flippers and oxyjen mask he dived into the frezing waters below and hoped for the best.

he felt the icy water cover him like a blanket. Rainbow fish darted in and out of the coral For a few minutes he feeled calm and happy. Sudenly, a giant shark apeared out of nowhere the diver swam furiously back towards his boat. He decided never to dive in this part of the oshean ever again

Editing Marks:	
Capital letter	=
End punctuation	$\odot$
Insert a word	*
Change to lower case	/I.c.
Take something out	7
Check spelling	SP
New paragraph	¶

Re-write the text correctly:			





# Professor Fizz's Potion - Editing


## Add editing marks to text. There are 20 errors.

professor fizz clutched the miracle potion in his gloved hand. for many days and nights, he had been trying to purfect this recipe. Now that the brew was exactly write, it was time for a test removing his gloves, he pulled the cork from the top of the bubling beaker. In one gulp, he drunk the entire potion and waited

Almost immediately Professor Fizz began to feel verry strange. In a matter of seconds, his eyes started to feel very hot The hairs on his arms and legs started to twich. While that were happening, he heard a strange whistling sound comming from inside his ears. professor Fizz hoped that he wouldnt have any more strange re-actions to his potion

Editing Marks:	
Capital letter	=
End punctuation	002
Insert a word	*
Change to lower case	/I.c.
Take something out	7
Check spelling	SP
New paragraph	¶

Re-write the text correctly:		





## The Raccoon and the Golden Nugget

One morning, a hungry raccoon was digging in the ground. He was trying to find something delicious to eat for his breakfast. As he was searching through the ground, he found a shiny and valuable golden nugget!

A bird flying nearby saw the golden nugget and yelled out to the raccoon, "You'd better be quick and hide that piece of gold before someone takes it! It will be worth a lot of money!"

The raccoon replied to the bird, "I know this gold might be valuable to some people, but I am very hungry. I would rather find myself something nice to eat."

The disappointed bird flew away while the hungry raccoon continued searching for some food.

Moral: Gold can't satisfy hunger.



## The Raccoon and the Golden Nugget

- **1.** Who do you think the author wrote this story for? Explain why you think it was written for that audience.
- **2.** Why do you think the author decided to include the flying bird in the story?
- **3.** What do you think are the author's views on money? What part of the story made you think this?
- **4.** Explain in your own words the moral of this story.

## **CRAZY CREATIVE CHALLENGE**

What do you think happens next? Continue writing and create an ending to the story.

- What does the bird do?
- What happens to the gold nugget?
- Does the raccoon find something to eat?

Identify Author's Purpose — Questions		
Na	me Date	
	The Raccoon and the Golden Nugget	
1.	Who do you think the author wrote this story for?  Explain why you think it was written for that audience.	
2.	Why do you think the author decided to include the flying bird in the story?	
3.	What do you think are the author's views on money?  Explain why you think this, using examples from the story.	
4.	Explain in your own words the moral of this story.	

## **Staying at Home**

Molly hated going to school. She would rather be at home where she could stay in her pyjamas all day and not have to wear her school uniform. At home, she could raid the cupboard whenever she wanted and eat whatever food she felt like. She could watch TV, play computer games, go outside or just do nothing!

At school, Molly had to do everything the teacher told her. She could only eat what was in her lunch box. She kept getting in trouble for lying on the floor when the teacher was talking... and for taking her shoes off!

Sadly, at home, Molly had no one to play with, no one to talk to and no one to eat with. Sometimes, she got bored at home and got sick of watching the same TV show.

Molly enjoyed being with her friends at school. She liked doing all the different art and craft activities and looked forward to playing the musical instruments in music class on Fridays.

Soon, Molly started to like going to school, but she still loved being at home on the weekends where she could have a 'pyjama day'!

## **Staying at Home**

- **1**. Create a pros and cons list for Molly staying at home.
- **2.** Create a pros and cons list for Molly going to school.
- **3.** What is something Molly can do at school that she cannot do at home?
- **4.** Create a Venn diagram for your own home and school life.

### **CRAZY CREATIVE CHALLENGE**

Create your own 'All about Me' poster.

Draw a picture of yourself with some of the following details:

- Name
- Birthday
- What I like learning about
- Friends
- Favourite Activity
- Food
- Why I am Special



Compare and Contrast — Questions		
Naı	me Date	
	Staying at Home	
1.	Create a pros and cons list for Molly staying at home.	
2.	Create a pros and cons list for Molly going to school.	
3.	What is something Molly can do at school that she cannot do at home?	
4.	Create a Venn diagram for your own home and school life.	

## **Making Inferences**

#### **Scenario 1**

Dad was home from work and looking forward to sitting down and relaxing. As he came around the corner, he saw his wife's special vase shattered on the floor. Lying a short distance away was his son's football. "Hudson!" Dad yelled, but Hudson was nowhere to be seen.

#### Scenario 2

'Closed Today' said the sign on the front gate. Sabrina's shoulders sagged and she tried not to let her tears show. She removed her swimming cap and goggles and walked back to the car with her parents.

#### Scenario 3

Senith had just placed the lid back on the tin and finished packing up his equipment. He needed to wash out his brushes and try and get as much paint off his hands as he could. He would be back again tomorrow to finish the back of the house.



## **Making Inferences**

- **1.** What happened to the vase?
- 2. Why do you think Hudson left?
- **3.** Where do you think Sabrina was planning on going? How did Sabrina feel? How do you know?
- **4.** What is Senith's job? What clues in the text make you think that?

## **CRAZY CREATIVE CHALLENGE**

Create your own 'Who Am I?' clues.

• Give the clues to a partner to see if they can guess who or what your clues are for.

Make Inferences and Draw Conclusions — Questions		
Na	me	Date
	Making Inferences	
1.	What happened to the vase?	
2	NAVIous allo consustablicate literatura de facto	
2.	Why do you think Hudson left?	
3.	Where do you think Sabrina was planning on going?	
	How did Sabrina feel? How do you know?	
4.	What is Senith's job? What clues in the text make you think that?	

## **Nelly the Nurse**

Nelly the Nurse worked at the Little Village Hospital, where she helped Doctor Donald look after the sick patients. The best part of her day was when she walked around the hospital to visit all the patients and give them a lollypop.

Sometimes Nelly the Nurse would wear a cape to work, so she could fly around the wards cheering everyone up. She would sing songs, tell jokes and make up silly stories for them. Some patients would laugh so much that their stitches would come apart! It didn't matter though; Nelly the Nurse would just stitch them back up again.

Doctor Donald enjoyed having Nelly the Nurse as his helper. He always gave her special jobs to do. Each year on her birthday, Doctor Donald would buy Nelly the Nurse a gigantic chocolate cake, just to show her that she was special.



## **Nelly the Nurse**

- 1. Which of these statements **could not** really happen?
  - a) a nurse working at a hospital
  - b) a doctor looking after sick patients
  - c) a nurse giving sick patients a lollypop every day
- 2. Which of these statements could not really happen?
  - a) a nurse wearing a cape
  - b) a nurse trying to cheer people up
  - c) a nurse flying
- 3. Which of these statements could really happen?
  - a) a nurse making a patient split their stitches
  - b) a nurse getting a cake for her birthday
  - c) only having one nurse and one doctor in a hospital
- **4.** Is this story real or make-believe?

  List three pieces of evidence to support your answer.

## **CRAZY CREATIVE CHALLENGE**

Research hospital clowns and create a poster outlining what they do.

Distinguish Between Real and Make-Believe — Questions		
Na	me Date	
	Nelly the Nurse	
1.	Which of these statements <b>could not</b> really happen?  a) a nurse working at a hospital  b) a doctor looking after sick patients  c) a nurse giving sick patients a lollypop every day	
2.	Which of these statements <b>could</b> not really happen?  a) a nurse wearing a cape b) a nurse trying to cheer people up c) a nurse flying	
3.	Which of these statements <b>could</b> really happen?  a) a nurse making a patient split their stitches b) a nurse getting a cake for her birthday c) only having one nurse and one doctor in a hospital	
4.	Is this story real or make-believe? List three pieces of evidence to support your answer.	

## **Ultimate Frisbee**

Ultimate Frisbee is a fun, fast-paced football-type game that uses a disc instead of a football. It consists of two teams with seven players on each team. It is played on a rectangular field that is divided into two zones. The only equipment required is a Frisbee! The aim of the game is to move the Frisbee disc down the field to score more goals than your opponent.

To start a game of ultimate Frisbee, both teams line up in their allocated zones. A player from the defensive team throws the Frisbee to the other end, like a 'kick-off' in football. This throw is known as a 'pull' and sends the Frisbee as far down the field as possible. This gives the offensive team poor field position.

When playing ultimate Frisbee, the disc can move around the field in any direction by passing it to a team-mate. When a player catches the disc, they only have ten seconds to pass it on. This period is called the 'stall'.

A point is scored when a player catches the disc in the end zone that their team is attacking.



#### **Ultimate Frisbee**

- 1. In the text, the word field means
  - a) an area of study.
  - b) all the participants in a contest.
  - c) a piece of land marked out for a game or sport.
- This period is called the stall.Write a sentence using the word stall in another way.
- **3.** The defensive team throws the Frisbee to the other end. What is another word that could have been used instead of **throws**?
- **4.** This gives the offensive team poor field position. In your own words, explain who the **offensive team** is.

## **CRAZY CREATIVE CHALLENGE**

- Design and make your own Frisbee to play with at home.
  - What will your Frisbee be made from?
  - What design will be on it?



Find Word Meaning In Context — Questions		
Na	me Date	
	Ultimate Frisbee	
1.	In the text, the word <b>field</b> means	
	a) an area of study.	
	b) all the participants in a contest.	
	c) a piece of land marked out for a game or sport.	
2.	This period is called the 'stall'.	
	Write a sentence using the word <b>stall</b> in another way.	
3.	The defensive team throws the Frisbee to the other end.	
J.	What is another word that could have been used instead of <b>throws</b> ?	
4.	This gives the offensive team poor field position.	
	In your own words, explain who the <b>offensive team</b> is.	

## **Johnny's Amazing Milkshake**

Johnny was looking forward to coming home from the carnival and making himself a big chocolate milkshake. As he was walking home, he thought of all the things he was going to add to his milkshake. He wanted it to be the best milkshake ever! He was going to mix chocolate fudge sauce, chocolate chip ice-cream and milk, then top it with whipped cream and chocolate shavings. It was going to be amazing!

As soon as Johnny got home, he went straight to the kitchen. He began putting all the ingredients for his amazing milkshake out on the kitchen bench.

The last ingredient to put out was the milk. Johnny opened the fridge. There was no milk! His little sister had used the last drops of milk on her breakfast cereal that morning. Red in the face with anger, Johnny stormed off to the local store to buy another carton of milk.

Not long after, Johnny returned home with the milk. He could not wait to enjoy his delicious milkshake. To his surprise, when he entered the kitchen, his mother was unpacking the groceries. She had bought two cartons of milk! Now there was enough milk for everyone to enjoy an amazing milkshake.

## **Johnny's Amazing Milkshake**

- 1. Johnny was looking forward to going home, so
  - a) he could help his mother with the groceries.
  - b) he could have a rest after the carnival.
  - c) he could make an amazing milkshake.
- **2.** Red in the face with anger, Johnny stormed off. What caused this to happen?
- 3. There was no milk, so
  - a) Johnny stormed off to the local store to buy some.
  - b) Johnny decided not to make a milkshake.
  - c) Johnny cried.
- **4.** At the end of the story, why was there enough milk to make everyone an amazing milkshake?

## **CRAZY CREATIVE CHALLENGE**

What would you put in an amazing milkshake? Write a recipe.

Ask if you can make your milkshake at home!

Recognise Cause and Effect — Questions			
Nar	Name Date		
	Johnny's Amazing Milkshake		
1.	Johnny was looking forward to going home, so  a) he could help his mother with the groceries. b) he could have a rest after the carnival. c) he could make an amazing milkshake.		
2.	Red in the face with anger, Johnny stormed off. What caused Johnny this to happen?		
3.	There was no milk, so  a) Johnny stormed off to the local store. b) Johnny didn't make a milkshake. c) Johnny cried.		
4.	At the end of the story, why was there enough milk to make everyone an amazing milkshake?		

## Lightning

Lightning can be a very dangerous and frightening thing. Some people would say that it is also very beautiful to watch. Lightning is a bright flash of electricity that is produced by a thunderstorm. When you see a bolt of lightning, you can be sure that the sound of thunder will follow.

Lightning is an electric current. For lightning to form, there must be many small bits of ice (or frozen raindrops) bumping into each other as they move around in the air within a thundercloud. When all of these frozen raindrops collide, they create an electric charge.

The next step in the formation of lightning is when the whole thundercloud fills up with electrical charges. The charges separate, with the positive charges forming at the top and the negative charges forming at the bottom.

After a while, a positive charge builds up on the ground beneath the cloud. The charge coming up eventually connects with a charge reaching down from the clouds. Lastly, these charges connect and a lightning strike is formed.

## Lightning

- **1.** Which one of these things happens **before** an electric charge?
  - a) a positive charge builds up
  - b) small bits of ice bump into each other
  - c) a lightning strike is formed
- **2.** Number the following sentences in the correct order.

The whole thundercloud fills up with electrica
charges.

	A positive charge builds up on the ground beneath
the c	oud.

Α	ligh	tning	strike	is	forme	d.
 	0		56			

				_	
Tha	nacitiva	200	nogativo	charges	separate.
1116	DOSILIVE	ancı	Heganye	CHAISES	Separate.
 	P 0 0 1 C 1 C	00		C. ICI. 200	ocpa.acc.

	Frozen	raindrops	collide to	create	an e	lectric	charge
--	--------	-----------	------------	--------	------	---------	--------

- **3.** What is the final step before seeing a lightning strike?
- **4.** Draw and label an illustration that explains how lightening is formed.

## **CRAZY CREATIVE CHALLENGE**

Create an artwork to show what a thunderstorm looks like.

Sec	uence — Questions
Na	me Date
	Lightning
1.	Which one of these things happens <b>before</b> an electric charge?  a) a positive charge builds up b) small bits of ice bump into each other c) a lightning strike is formed
2.	Number the following sentences in the correct order to explain how lightning is formed.  The whole thundercloud fills up with electrical charges.  A positive charge builds up on the ground beneath the cloud.  A lightning strike is formed.  The positive and negative charges separate.  Frozen raindrops collide to create an electric charge.
3.	What is the final step before seeing a lightning strike?
4.	Draw and label an illustration that explains how lightening is formed.

## **Exercise is Cool!**

#### **Exercise boosts brainpower**

Exercise helps you to think clearer, which means you can concentrate better in class and learn more.

#### Exercise gives you more energy

If you exercise throughout the day, you will improve your strength, which means you will have more energy.

#### **Exercise helps stop you from getting sick**

Exercise leads you to feel healthier, which means that your body is more likely to fight off colds and illnesses.

#### **Exercise pumps up your heart**

Not only does exercise stop you from getting sick, but it also helps strengthen your heart.





## **Exercise is Cool!**

- **1**. Write an opinion about exercise boosting brainpower.
- **2.** Write an opinion about exercise giving you more energy.
- **3.** Write an opinion about exercise helping to stop you from getting sick.
- **4.** Write an opinion about exercise helping to pump up your heart.

#### **CRAZY CREATIVE CHALLENGE**

- Make a list of all of the ways that you exercise throughout the day.
- Create an exercise plan, using items found around the house or classroom, that you can do each day.

Dis	stinguish Between Fact and Opinion — Questions
Na	me Date
	Exercise is Cool!
1.	Write an opinion about exercise boosting brainpower.
2.	Write an opinion about exercise giving you more energy.
3.	Write an opinion about exercise helping to stop you from getting sick.
4.	Write an opinion about exercise helping to pump up your heart.

#### The Great Wise Owl

Owls are known as the bird of prey. They are nocturnal, which means they sleep during the day and hunt for their prey at night.

Owls have forward-facing eyes and a hooded beak. As they do not have teeth, they use their sharp beak to help them tear apart their food. They also have powerful claws which help them to catch their prey. The colour of an owl's feathers can be brown, grey, white and black. The mix of colours provides a nice camouflage for the owl in their environment.

There are more than 200 species of owls that live in deserts, mountain areas, open grasslands and forests. Owls are carnivores, which means they eat meat. They hunt insects, small mammals and other small birds during the night.

Owls most commonly lay between three and four eggs. They are white and round. The eggs do not hatch at the same time. The life span of an owl is approximately twenty years.



#### The Great Wise Owl

- 1. What is the main idea of this text?
- 2. What are three details that support the main idea?
- **3.** Carefully read the text.

Underline any words which are repeated, or seem important. Write them down.

- **4.** Another good title for this text could be.
  - a) My Pet Owl.
  - b) All about the Owl.
  - c) Oliver the Owl.
  - d) The Story of the Very Wise Owl.

## **CRAZY CREATIVE CHALLENGE**

Using the information in this text, create a story map for a narrative about a wise old owl and a little girl.

Find the Main Idea — Questions							
Naı	me Date						
	The Great Wise Owl						
1.	What is the main idea of this text?						
2.	What are three details that support the main idea?						
	Detail 1:						
	Detail 2:						
	Detail 3:						
3.	Carefully read the text. Underline any words which are repeated, or seem important. Write them down.						
4.	Another good title for this text could be						
	a) My Pet Owl.						
	b) All about the Owl.						
	c) Oliver the Owl.						
	d) The Story of the Very Wise Owl.						

## What's for Dinner?

I was so hungry! I walked through the front door and yelled, "What's for dinner?"

"Your favourite!" Mum replied.

"Great," I mumbled grumpliy. That means it could be anything!

I stomped across the sitting room and into the kitchen. Mum was slowly unpacking the groceries. "What's this?" I asked.

"It's for your dinner," Mum responded.

She pulled out some spaghetti, then some mince. In the other bag was a jar of sauce, onions, tomatoes and some green herbs. "What's this called?" I asked, holding up the bunch of leaves.

"Basil," Mum replied with a smile. "It makes everything taste so much better!"

I went to my room to get changed. As I was getting out of my training gear, I could smell a delicious aroma coming from Mum's cooking. My stomach begun to rumble. I quickly finished getting changed and ran back into the kitchen.

Dinner was finally ready. To my surprise, Mum really did make my favourite!

## What's for Dinner?

- 1. As I was getting out of my training gear...
  What might the main character have been training for?
  Why do you think this?
- **2.** Who might the main character be? Why do you think this?
- **3.** Predict who lives in the house. Why do you think this?
- **4.** What do you think Mum cooked for dinner? Give three reasons to support your answer.

#### **CRAZY CREATIVE CHALLENGE**

Create a menu of your favourite dinner. Include drinks, entrée, the main and desserts.

Ма	king Predictions — Questions	
Na	me	Date
	What's for Dinner?	
1.	As I was getting out of my training gear What might the main character have been training for? Why do you think this?	
2.	Who might the main character be? Why do you think this?	
3.	Predict who lives in the house. Why do you think this?	
4.	What do you think Mum cooked for dinner? Give three reasons to support your answer.	

## The History of the Cacao Bean

Chocolate has been around for thousands of years. It did not start as the sweet treat we know it as today.

Chocolate comes from cacao trees. These trees were originally grown by Maya Indians in Mexico around 600 AD. Pods grow from the trunk of a cacao tree. Inside the pods are small cacao beans. These beans are used to make chocolate.

Cacao beans were very valuable in the 1500s when the Aztecs took rule over Mexico. They were used as a form of currency and for paying taxes. Wealthy people used cacao beans to make a bitter drink. They enhanced the taste of the drink by adding flowers, vanilla and honey.

In the 1500s, a Spanish explorer, named Herman Cortes, travelled to Mexico and discovered the cacao drink of the Aztecs. He took the cacao beans back to Spain with him. In Spain, people began adding sugar to the bitter drink to make it enjoyable and sweet.

By the 1800s, alkaline salts were added and fats were removed from a powdered form of the cacao bean by Dutch chemist, Joseph Fry. Fry had created the first modern chocolate bar.



## The History of the Cacao Bean


- 1. Who first started growing cacao trees?
  When were they first grown?
  Where were they first gown?
- **2.** Before they were made into a sweet treat, what were cacao beans used for?
- **3.** How did the Spanish change the cacao drink of the Aztecs?
- **4.** Who created the first chocolate bar? What did he do as part of the making process?

## **CRAZY CREATIVE CHALLENGE**

- Research what a cacao tree looks like.
- Use the text and your research to draw and label a cacao tree to help explain where chocolate comes from.

Recall Facts and Details — Questions						
Na	Name	Date				
	The History of the Ca	cao Bean				
1.	1. Who first started growing cacao trees?					
	When were they first grown?					
	Where were they first grown?					
2.	2. Before they were made into a sweet treat, what were	cacao beans used for?				
3.	<b>3.</b> How did the Spanish change the cacao drink of the Az	tecs?				
4.	<b>4.</b> Who created the first chocolate bar?					
	What did he do as part of the making process?					


## My Book Report for



TeachStarter.com

ENGLISH

# My Book Report for



Punctuatio	n Sentence Cha	allenge - Wo	orksheet					
Name						Da	ate	
	Punct	tuatio	on Se	nten	ce Cł	naller	nge	
After con	npleting a pu	nctuation	lesson in	class, thii	nk of topio	to write	about.	
one of ea	ace below, wr ach of the pur punctuation i	nctuation f	eatures t	_				
_	have finishe	_			-	uation you	ı have use	ed in
your writ	ing and add i	n any you	nave forg	gotten to	include.			
	Topic							
					<b>,</b> ][	V		
			,					
	66 33	:		;		.	()	
(								)

colours to match a sentence beging ence ending (the second column of	
The rabbit that is hopping around the yard	around the horse track.
The bunch of red roses	in their bee hives.
The lion is roaring	is in a purple vase.
Bees make honey	is brown and white.
The little white kitten was waiting patiently	in the cage.
The horse galloped	by its food bowl.

Simple, Compound and Com	plex Sentences - Worksh	eet	
Name			Date
	Simple S	entences	
Underline the subje	ect and the verb i	n these simple se	ntences.
• The hamster ran	around the hamst	ter wheel.	
• Scientists have d	iscovered a new pl	anet.	
• The boy ate a ha	mburger.		
<ul> <li>We have singing</li> </ul>	rehearsals before	school.	
• Birds wash them	selves in our bird b	bath.	
• Tom can read ch	apter books.		
• I went to the bea	ch.		
bananas bike	football trains	plane apples	pool
I like to eat	·		
My brother likes to p	lay with his toy		
Evie went swimming	in the school	·	
The jet	has two wing	gs.	
My	_ team won the fir	nal match on the w	veekend.
There were ten red _		ready to be picked	
I went for a long ride	on my	·	

lame			Date
	Compound S	Sentenc	es
Choose which coording sentences together to	9		-
	SO	and	
	but	yet	
I would like to go to the	e football game		I don't have a ticket
Jane is coming over	we car	n go swimm	ing in my pool.
The children went for a types of birds.	a bushwalk	they	saw many differen
I like orange juice	S	usie likes ap	ple juice.
It was late at night	the wea	ather was ho	ot.
Jack doesn't like to eat	vegetables	he li	kes to eat meat.
Daniel Albania	-		
The boy painted with b		-	
		d with yello	vv pairit.
Zack ran fast. Tom ran	faster.		

Simple, Compound and Complex Sentences - Worksheet	
Name	Date

### **Complex Sentences**

Choose which subordinating conjunction works best to join the clauses together to make a complex sentence.

	unless	that	despite		
	which	when	while		
Beetles	keep their wings folde	ed	_ they are flying.		
My grar	ndma made a chocola	te cake	everyone enjoyed.		
will ma	ake the beds	you cook	breakfast.		
He retu	rned his book to the li	brary	he was finished v	vith it.	
Here is the basketball you lost yesterday.					
Mv soco	cer team still played ve	esterdav	it raining heavily.		

Highlight the independent clause that can stand alone as a sentence.

When the town flooded many properties were damaged.

Once the sun goes down it is time to come home.

The children saw many exhibits when they went on their excursion.

We enjoyed playing on the beach even though it was cold.

I did not see Scott today because he was playing football.



me		Date
	<b>Sorting Sentences</b>	
Cut and p	aste the sentences under their correct	headings.
	т — — — — — т I	
I like bananas and I like grapes.	The football match was postponed because it was raining.	The dog barked whenever I knocked on the door.
	· + +	
Our team tried hard but we lost the game.	Tom can read chapter books.	It was very hot outside and the ice cream melted.
	+ +	-
Birds wash themselves in our bird bath.	I love roast potatoes while my mum prefers them mashed.	I went to the beach.



Simple, Compound and Complex Sentences - Worksho	eet	
Name		Date
•	Sorting Sentences Table	
Simple Sentences	Compound Sentences	Complex Sentences





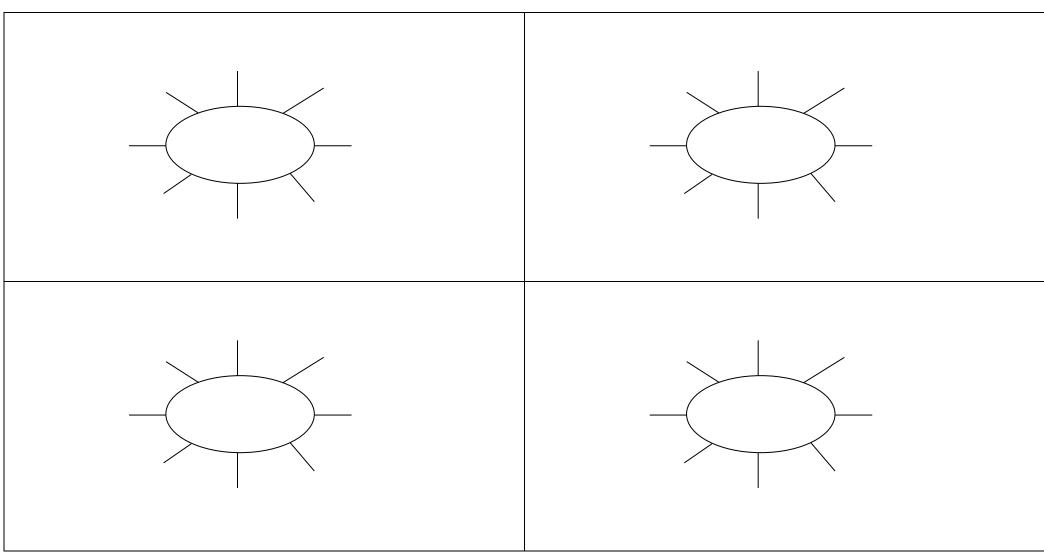
### **Word Work Grid**

Complete each of the activities in this grid. Write the date you completed each activity on the line provided.


Syllable Sort	Odd One Out	Wacky Words	Word Detective	Digging in the
Write your spelling words	For each of your spelling	On a sheet of paper, write	Write three clues about	Dictionary
in order from the least	words, write four words.	your spelling words in	each of your spelling	Use a dictionary to find
amount of syllables to	One is your spelling	different directions,	words. Ask someone to	the definition and write a
the most. Words with the	word, two relate to your	filling up the whole	try to guess your spelling	sentence for each of your
same number of syllables	spelling word and one is	sheet. Use different	words using your clues.	spelling words.
should be in alphabetical	the odd word out that	colours and types of		
order.	doesn't fit with the other	writing for each word.		
	two.			
Date:	Date:	Date:	Date:	Date:
Rhyming Wheels	Alliteration	Sentence Smart	Story Time	Sort Them Out
Think of as many words	Write a sentence for each	Write a sentence for each	Write a story using as	Sort the words on your
as you can that rhyme	of your spelling words	of your spelling words.	many of your spelling	spelling list into three
with your spelling words.	using as much alliteration	,	words as you can.	different categories of
	as possible.		Underline each of your	your choice.
			spelling words.	
		Date:		
Date:	Date:		Date:	Date:
Word Search	Handwriting Hero	Letter Lingo	Words Within Words	Code Breaker
Create your own word	Write out your spelling	Write a letter to a friend.	Make a list of as many	Use the code guide to
search using all the	words in your very best	Use as many spelling	smaller words as you can	make a code for each of
words on your spelling	cursive hand writing.	words in your letter as	find from your spelling	your spelling words.
to a		you can.	list.	
list.		) • a. ca		

### **Rhyming Wheels**

Write as many words as you can that rhyme with the sound in the rhyming wheel. Use the alphabet at the bottom to help you think of more words.



A B C D E F G H I J K L M N O P Q R S T U V W X Y Z



### **Code Breaker**

Write the numbers under each letter in your spelling word. Ask a partner to try and crack your code.

a	b	С	d	е	f	g	h	i	j	k		m
1	2	3	4	5	6	7	8	9	10	11	12	13
n	0	р	q	r	S	t	u	V	W	Х	У	Z
								22				


Code	Spelling Word
12, 9, 20, 20, 12, 5	little


TeachStarter.com

### **Digging in the Dictionary**

Write your spelling word in the first column, the definition from the dictionary in the second column and the word in a sentence in the third column.

Spelling Word	Definition	Sentence





### **Odd One Out**

Write four words for each of your spelling words. One is your spelling word, two relate to your spelling word and one is the odd word out that doesn't fit with the other three.

e.g. happy, joyful, angry, cheerful

a)	 	
·		
b)	 	
- \		
c)	 	
d)	 	
,		
e)	 	
f)	 	
g)	 	
h)	 	
i)	 	
j)	 	
k)	 	
l)	 	
,	 	
m)	 	
n)		
,	 	
o)	 	

### **Sort Them Out**

Choose three different categories to sort your spelling words. A spelling word may go in more than one category.

Category 1:	Category 2:	Category 3:

TeachStarter.com

### **Word Detective**

Write three clues about each of your spelling words. Ask someone to try to guess your spelling words using your clues.

a)	
b)	
c)	
<i>a)</i>	
a)	
b)	
,	
c)	
a)	
b)	
c)	
C)	
a)	
-	
b)	
<b>~</b> )	

						_			

### Word Work Grid - V2

Complete each of the activities in this grid. Write the date you completed each activity on the line provided.

Syllable Words	Working Out Words	Spelling Search	Sell Your Words	Cartoon Connection			
Group your spelling words	Group your spelling words	Search for spelling words or	Write a TV commercial for a	Create a cartoon strip using			
according to the number of	into nouns, adjectives,	words within words in your	product of your choice	as many spelling words as			
syllables.	verbs, adverbs etc.	class novel/book you are	using as many spelling	you can.			
		currently reading.	words as you can.				
Date:	Date:	Date:	Date:	Date:			
Spelling Bee	Define It!	Lie Detector	Script	Scrambled			
Write your words,	List your spelling words in	Write a true or false	Write a piece of dialogue	Write each of your spelling			
definitions and sentences	the boxes on the left side of	statement explaining/	between characters of your	words, jumbled up, on the			
on the Spelling Bee Word	your paper and then write	relating to each of your	own creation. See how	left side of your page. Swap			
Cards. Swap cards with a	the definitions of each word	spelling words. Swap your	many spelling words you	with a partner and see if			
partner and ask them to	on the right side, in random	words with a partner and	can use in the conversation.	they can unscramble each			
spell the word. You can ask	order. See if a partner can	see if they can correctly	Use quotation marks and	of the words and write the			
for the definition or the	match the words and	identify if the statement is	underline each spelling	correct word on the right			
word used in a sentence.	definitions correctly.	true or false.	word.	side of the sheet.			
Date:	Date:	Date:	Date:	Date:			
Editing Expert	Texting Words	Word Worth	Crossword	Spelling Search			
In pairs, write a piece of text	Translate your spelling	Use the Word Worth	Use grid paper to make a	Search through old			
using each other's words.	words into numbers using	worksheet to calculate the	crossword using your	magazines or newspapers			
Spell them incorrectly,	the phone keypad on the	value for each of your	spelling words. Don't forget	to find as many spelling			
swap pieces of text and	Texting Words Worksheet.	spelling words. Highlight	to provide clues for each	words as you can. Cut them			
then correct the spelling of	Write the number that	the word/s that are worth	word.	out.			
your words.	represents each word.	the most and the least.					
Date:	Date:	Date:	Date:	Date:			



Name:	Date·
Name:	Date:

# Syllable Words

1 Syllable	
2 Syllables	
2 Syndbles	
2 C. Halala	
3 Syllables	
4 Syllables	
5 Syllables	



Name:	Date:
ivairie	Date

# Working Out Words

Noun	
A dia ation	
Adjective	
Verb	
VEID	
Adverb	



Name:	Date:

### **Cartoon Connection**



Name:	Date·
Name:	. Date

# Spelling Bee

Word:	Word:
Definition:	Definition:
Sentence:	Sentence:
Word:	Word:
Word: Definition:	Word: Definition:
Definition:	Definition:



Name:		Date:
	I	Define It
	]	
	]	



Name: \_\_\_\_\_

Date: \_\_\_\_\_

# **Texting Words**

1

**2** a b c

**3** d e f

**4** g h i

**5** j k l **6** mno

T e x t i n g 8+3+9+8+4+6+4=42

/ pqrs **8** t u v 9 wxyz



Name: \_\_\_\_\_

Date: \_\_\_\_\_

### **Word Worth**

 $A_1 \mid B_1$ 

 $B_3$ 

 $C_3$ 

 $D_2$ 

 $E_1$ 

 $\mathsf{F}_{_4}$ 

 $G_2$ 

 $H_{_{4}}$ 

**I**<sub>1</sub>

**J**<sub>6</sub>

 $K_{5}$ 

 $L_3$ 

 $M_3$ 

 $N_1$ 

O<sub>1</sub>

 $P_3$ 

 $Q_{10}$ 

 $R_2$ 

S<sub>1</sub>

 $\mathsf{T}_1$ 

 $U_1$ 

 $V_4$ 

 $W_4$ 

 $X_8$ 

 $Y_4$ 

Z<sub>10</sub>

Name:	Date:
Name:	

## Crossword



# Zoos Are No Place for Animals

#### Reasons For

- Keeping animals in zoos denies them their basic right to freedom.
- Zoos have negative effects on the animals' physical and emotional health.
- Animals should not be put on display for the enjoyment of humans.
- Taking animals from their homes means less animals in the wild for breeding.
- Some animals have a shorter lifespan when kept in captivity.

#### **Reasons Against**

- Zoos provide a safe place for animals that are being hunted illegally.
- Zoos have breeding programs for animals on the verge of extinction.
- Zoos play an important role in educating the public about animals.
- A family trip to the zoo is an enjoyable way to spend time together.
- Seeing an animal in real life is more memorable than in a book or on TV.



Persuasive Writing - Worksheet		
Name	-	Date
Persuasive	Text - OREO Planning	Template
Choose whether you are 'for' or 'against' the tit	le statement. State your <b>opinion</b> in the box belo	w.
Choose three <b>reasons</b> from the prompt to incl	ude in your persuasive text. Write these in the bo	oxes below.
Reason 1:	Reason 2:	Reason 3:
↓ Think about how to explain each reason using a	an <b>example</b> . Write some ideas in the boxes belo	w.
Example 1:	Example 2:	Example 3:

Persuasive Writing - Worksheet	
Name	Date
Pers	uasive Text – Scaffold
Title	
	ur <b>eninion</b> about the tenic of the toyt)
	ur <b>opinion</b> about the topic of the text).
Reason 1 (State your first <b>rea</b>	<b>ison</b> and provide an <b>example</b> to support it).
	reason and provide an example to support it).
Reason 3 (State your third <b>re</b> a	<b>ason</b> and provide an <b>example</b> to support it).
Concluding statement (Pasta	to your <b>eninion</b> about the tenic of the toy!
Concluding Statement (Resta	te your <b>opinion</b> about the topic of the text).



# "Caught you!"

Today you are going to write a narrative (a story).

The topic you have been given for your narrative is "Caught you!".

### Think:

What do you want your story to be about? Who has been caught? What were they caught doing? You might write a story about someone caught doing the wrong thing or even a game that was being played between friends.

### Plan:

Plan your writing before you begin and decide who your characters are, the setting of your story, the complication or problem and how it is solved and how the story will end.

### Remember to check:

- your spelling and punctuation is all correct
- that you have used sentences
- that you have stayed on topic
- that you have edited your writing.







## Narrative Planning Template

Title		
	Orientation	
Setting	Characters	Mood
	Complication	
	<b>*</b>	
	Events and Climax	
	Resolution	
	110001011011	


Name: Date:
-------------



## 1 x Colour Fun!



Find the answer to the multiplication number sentence and then colour that section the corresponding colour.



- 1 white
- 5 yellow
- 9 pink

- 2 black
- 6 dark green
- 10 light blue

- 3 red
- 7 dark blue
- (11) light green

- 4 orange
- purple (12) brown








1. Shinji is 182 cm tall. Jane is 169 cm tall. If Brian is 15 cm taller than Jane, what is the combined height of all three people?



TeachStarter.com

2. What is the difference between the largest and smallest number that can be made with the digits 6, 4, 9, 3, 0, 2?



TeachStarter.com

3. Janine wanted to buy a new laptop. The laptop costs £1299, but has been reduced by £249. If Janine has £3423 in savings, how much money will she have left after she purchases the discounted laptop?



4. The red team played five games of football. They lost the first game 1-3. They won the second and third games 2-1 and 4-0 respectively. The fourth game was a 2-2 draw. If they scored 12 goals and conceded 7 over the five games, what was the score of the last game?

TeachStarter.com

5. Mohammad has forgotten his password! He knows the first number and had written down sums to calculate the other three numbers. The third number equals the second number plus the first. The fourth number equals the third number minus 2. The second number equals the first number plus 4. If the first number is 2, what is the password?

TeachStarter.com

6. In a game of darts, my opponent had scored 321 points. I was 126 points behind my opponent and then scored the following points: 60, 6, 5, 3, 18, 5, 14, 22. Am I winning or losing?

7. Neil decided to train for cross-country. On the first day of training he ran 3.2 km. On the second day he ran 5.4 km. On the 3rd and 4th day he ran a total of 8.9 km. If he ran 22 km in total after five days of training, how far did he run on the fifth day?

TeachStarter.com


8. There were 93 people on the high-speed train. 23 got off at the first station and 48 got off at the third station. If there are 5 people left on the train at the fourth station, how many got off at the second station?

TeachStarter.com

9. A shop buys skateboards for £83 and sells them for £159.95. If they have a sale and sell them for £20 less, what is the profit on each skateboard sold?



10. How many sandwiches were sold in total? 15 chicken were sold. Vegetarian sold 8 less than chicken. Beef was the most popular sandwich and sold 14 more than vegetarian.



TeachStarter.com

11. A total of 96 239 fans attended the grand final of the World Cup. If 36 829 supported Germany and 48 293 supported Argentina, how many neutral supporters were in the stadium?



TeachStarter.com

12. Susan loves sushi! She ordered a plate with 4 chicken and avocado rolls, 6 California rolls and 3 prawn rolls. Her second plate had two less of each. How many sushi rolls did she have in total?



13. Kevin is great at basketball. His team scored 24 points in the first quarter, 32 in the second, 19 in the third and 25 in the fourth. If his team mates scored 54 points, how many points did Kevin score?



TeachStarter.com

14. Jill's family fly 8 432 km to arrive at their favourite holiday destination. They are in mid-air and have flown 6 212 km. If the plane's tank of fuel can allow it to fly for 12 000 km, how much further could they fly from their current location?

TeachStarter.com

15. The class had their biggest exam of the year. The first half of the exam took 1 hour 40 minutes. They were allowed a 30 minute break before beginning the second part of the exam. If the exam began at 11.00 am and finished at 2.00 pm, how long did the second half of the exam take?

16. The car's tank had 8.2 L of fuel remaining. It used 1.8 L driving to the supermarket and 2.4 L driving to the beach. If it needs 6 L to travel to the petrol station, will it make it without running out of fuel?

TeachStarter.com


17. Scott wanted to get to work at 8.00 am sharp. He stops at the shops for 13 minutes, after walking for 19 minutes. He then catches a bus for 32 minutes, then walks an additional 6 minutes. What time does he leave home?

TeachStarter.cor

18. The book stand sold 678 magazines in the first month and 46 less than that in the second month. How many magazines did they sell in these two months?



19. There are 88 elephants in the herd. 36 are male adults and 23 are children of which 10 are male. How many females are there in the herd?



TeachStarter.com

20. On Monday, Jose had 198 apples, 139 oranges, and 55 pears available at his shop. That day, he sold 15 apples, 22 oranges, and 18 pears. How many pieces of fruit were remaining on Tuesday?







#### The Scenario

Every year, your town holds a paper plane flying competition. Children design their own paper planes, then fly them against each other. The designer of the paper plane that flies the furthest is the winner!

This year, you are finally old enough to enter the competition. There is only one problem - you have designed three different paper planes and you can't decide which one to enter in the competition!

You have decided to test all three of your paper plane designs to see which one flies the furthest. You will accurately measure and record the distance flown by each paper plane, then use the information to make a decision about which design to enter in the competition.

# The Task

Design three different paper planes to test for the paper plane flying competition.

Follow the competition rules, set out below.

## Competition Rules

- Each paper plane must be constructed from a single piece of A4 paper.
- The exterior of the paper plane may be decorated using pencils or markers only.
- Attachments of any kind are not permitted.
- The use of tape, glue or adhesives of any kind is not permitted.
- Rips may be made in the paper plane by hand. The use of scissors is not permitted.



# The Procedure

#### 1. Check your understanding of the task

Carefully read through the task and the list of competition rules. If there are any instructions that you do not understand, ask your teacher to explain them to you.

#### 2. Design and construct your paper planes

Design, construct and decorate three different paper planes. Draw or take a photograph of each design to be recorded on the Designing and Constructing Worksheet. Remember to follow to competition rules throughout the design and construction process.

#### 3. Make a prediction

Which paper plane design do you think will fly the furthest and why? Record and explain your ideas on the Conducting the Investigation Worksheet.

#### 4. Choose a scaled measuring instrument

Decide how to best measure the distance flown by each paper plane during the test flights. Record and explain the reasons for your choice on the Conducting the Investigation Worksheet.

#### 5. Conduct three test flights for each paper plane design

Test each paper plane three times. Use your chosen scaled measuring instrument to record the distance flown on each test flight, then record the distances in the table provided. Calculate the total distance flown by each paper plane by adding the three distances from each test flight together.

#### 6. Make a decision

Based on the results of the investigation, decide which paper plane design to enter in the competition.

# The Materials

- · Blank sheets of A4 paper
- Scaled measuring instruments (small ruler, large ruler, tape measure, trundle wheel)
- Coloured pencils or markers



Length Investigation - Worksheet		
Name		Date
D	esigning and Constructi	ng
	paper planes. Give each design an interestin the boxes below. Write a sentence to e	
Design 1:	Design 2:	Design 3:

Length Investigat	ion - Worksheet	
Name	Date	
	Conducting the Investigation	

#### **Prediction**

I think design number 1 / 2 / 3 (circle one) will fly the furthest. I think this because:

#### **Measuring Distance Using a Scaled Instrument**

I am going to use a small ruler / large ruler / tape measure / trundle wheel (circle one) to measure distance. This is the best instrument to use because:

#### **Collecting and Recording Data**

Conduct three test flights for each of your paper plane designs. Record the distance flown on each flight.

Once you have conducted all three test flights, calculate the total distance flown by each paper plane.

	Test Flight 1	Test Flight 2	Test Flight 3	Total Distance
Design 1				
Design 2				
Design 3				

#### Conclusion

My prediction was correct / incorrect (circle one).

The winner paper plane design was design number 1 / 2 / 3 (circle one).

I know this because:



Lengt	th Investigation - Worksheet
Name	e Date
	Reflection
1.	Did you enjoy working on this investigation? Give reasons to explain your answer.
2.	Did you face any challenges during the investigation? If so, how did you overcome them?
3.	How do you feel about your winning design? Is there anything you would change about it?
4.	Do you think this investigation was a 'fair test'? Why or why not?
<u> </u>	Circle the statement that best suits how you feel about measuring distance after completing this investigation.
	<ul><li>a) I feel very confident measuring distance.</li><li>b) My understanding of measuring distance is improving.</li><li>c) I still need some help when measuring distance.</li></ul>

INVESTIGATION

**teachstarter** 

#### Snacks



Potato Chips 10 packets per pack





Sultanas 6 boxes per pack





Popcorn 10 packets per pack



## **Lunch Items**

£4.00

Chicken Nuggets 20 pieces per box



£8.00

Mini Pizzas 6 pizzas per box





Sushi 20 rolls per pack



# **Sweet Treats**

£3.50

Chocolate Cupcakes
10 per box





Yoghurt Iceblocks 10 per box





Lollipops Pack of 12



# **Drinks**

£2.50

Water 6 x 250 mL bottles





Lemonade 10 x 375 mL bottles





Juice 6 x 250 mL boxes







Lucy is buying some sweet treats for a party. She needs at least 50 sweet treats, but she doesn't want more than 60.

What combinations of sweet treats could Lucy buy for the party?

List some possibilities.

Calculate the total cost of the sweet treats for Lucy's party.



# PANDORA'S PARTY PALACE

Mario is planning a pizza party for his birthday. He needs 24 mini pizzas to feed his friends.

How many boxes of mini pizzas does Mario need to buy?

Calculate the total cost of the mini pizzas for Mario's birthday party.

# PANDORA'S PARTY PALACE

Taylor's class was having an end-of-year party. Taylor was asked to bring the drinks. His budget for the drinks was £20.

What combinations of drinks could Taylor buy for the class party?

List some possibilities.

Check that the drinks don't cost more than £20.



# PANDORA'S PARTY PALACE

Amy's friends came over to her place for a movie night. Amy bought 3 packs of popcorn to share with her friends.

How many snack-size popcorn packets did Amy have at her movie night?

Calculate the total cost of 3 packs of popcorn.



Mrs Small bought some party decorations for a surprise party for her class.

Mrs Small bought:

- 5 packs of party hats
- 2 packs of balloons
- 3 packs of party poppers.

How much did Mrs Small spend on decorations for the party?



# PANDORA'S PARTY PALACE

Sam decided to buy sushi rolls and chicken nuggets for his birthday party. He wanted each guest to have 5 pieces of sushi and 5 chicken nuggets.

If Sam invited 10 guests, how many boxes of chicken nuggets and packs of sushi did he need to buy?

Calculate the total cost for Sam's party food.

## PANDORA'S PARTY PALACE

Daniel and his family were going on a picnic with his cousins. Daniel's family was asked to bring the paper plates, cups and serviettes.

If 40 people were going to the picnic, how many packs of paper plates, cups and serviettes did Daniel's family have to buy?

How much did Daniel's family spend on serving supplies?



## PANDORA'S PARTY PALACE

As a special treat, Mr Wright wants to buy his class lollipops.

If there are 28 children in the class, calculate for Mr Wright:

- the total number of packs of lollipops
- the total cost of the lollipops.



Coach Carter needs enough bottles of water to give one to each player for the soccer gala day.

If 54 players are attending the soccer gala day, how many six packs of water should Coach Cater buy?

Calculate the total cost for the water.

#### **teachstarter**

# PANDORA'S PARTY PALACE

Naomi wants to decorate her house with bunting to welcome her grandparents back from an overseas trip.

Naomi needs 12 m of bunting to decorate the house.

Calculate how many packs of bunting Naomi needs and the total cost.

# PANDORA'S PARTY PALACE

Class 4A held a cake stall to raise money for some new play equipment. They bought 12 boxes of cupcakes from Pandora's Party Palace and sold each cupcake at the stall for  $\pounds 1$ .

#### Calculate:

- the total cost of the cupcakes
- the total money received once all the cupcakes sold.

#### **teachstarter**

# PANDORA'S PARTY PALACE

As part of their end-of-school year celebration, Principal Jones bought yoghurt ice blocks for every child in the school.

If there are 250 students in the school, how many boxes of ice blocks did Principal Jones buy?

Calculate the total cost for the ice blocks.



For a science experiment, Professor Paleo needed 180 balloons and 360 paper cups.

Calculate for the experiment:

- the total packs of balloons
- the total packs of paper cups
- the total cost for the balloons and cups.

#### **teachstarter**

# PANDORA'S PARTY PALACE

To help celebrate New Year's Eve, Lilly bought some decorations from Pandora's Party Palace. Her budget for decorations was £50.

What combinations of decoration could Lucy buy for New Year's Eve?

List some possibilities, and then calculate the total cost Lilly spent on decorations.

## PANDORA'S PARTY PALACE

On the weekend, Jenny had a party for her 10th birthday. Calculate the total cost for the party if Jenny bought:

- 4 packs of balloons
- 3 packs of streamers
- 2 packs of bunting
- 3 boxes of cupcakes
- 6 boxes of mini pizzas
- 3 packs of potato chips
- 10 bottles of lemonade.

#### **teachstarter**

## PANDORA'S PARTY PALACE

You have been given a budget of £100 to organise your own party, using items from Pandora's Party Palace.

After deciding how many guests you will invite, make a list of the items you will buy and their total costs.

Calculate the total cost of the party to check that you have come in under budget.



My Ecological F	Footprint - Work	ksheet				
Name					Date	
	M	ly Ecolo	ogical F	ootprir	nt	
Read the fo week. For e household	• .	n, shade a r	number fror	n 1 to 7 whi	ch best des	
	en do you ea eggs and d		ased produc	ts? This incl	udes meat,	poultry,
1	2	3	4	5	6	7
never			once a day		for	every meal
2. Which fo	ods that yo	u eat have r	no packagin	g?		
1	2	3	4	5	6	7
all of it		vege	tables and 1	fruit	it all has	packaging
3. How ma	ny bedroom	ns and bathr	rooms does	your house	have all to	gether?
1	2	3	4	5	6	7
			If the nun	nber is grea	ter than 7, j	ust mark 7.
4. What ma	aterial is the	outside of	your house	made from	?	
1	2	3	4	5	6	7
straw	bamboo	wood	brick	concrete	adobe	steel

5. How man	y people li	ve in your h	nousehold?			
1	2	3	4	5	6	7
,	,		If the nur	mber is grea	iter than 7,	just mark 7
ნ. Do you us	se energy (	efficient app	oliances and	l lights in yo	ur home?	
1	2	3	4	5	6	7
every appliar	ice	energy	y saving ligh	t bulbs		none at a
7. What perd	centage of	your electr	icity comes	from 'Green	' energy sc	
1	2	3	4	5	6	7
100%		m	ore than 20	%		0%
3. Compared	d to your r	neighbours,	how much	rubbish do y	ou genera	te?
1	2	3	4	5	6	7
much less		ab	out the sam	ne		much more
9. How do yo	ou mostly ;	get to and fi	rom school a	and other pl	aces you re	gularly visit
1	2	3	4	5	6	7
always walk	,	рі	ublic transp	ort	,	always driv

My Ecological F	ootprint - Work	csheet				
Name					Date	
10. How mu	uch does yo	ur family sp	end on pet	rol each we	ek?	
1	2	3	4	5	6	7
nothing		betwee	en £20 and	£50	moi	re than £50
11. How oft	en do mem	bers of you	r family car <sub>l</sub>	pool?		
1	2	3	4	5	6	7
5 days a we	ek	2	days a weel	<		never
12. How far	· do you trav	vel on publi	c transport	each week?		
1	2	3	4	5	6	7
more than 1	100 km	mo	ore than 50	km	less	s than 5 km
13. How ma	ny hours do	you fly eac	th year?			
1	2	3	4	5	6	7
none			around 5		mo	ore than 10
14. How ofto	en does you	ır family pla	nt trees, ve	getables or	other plants	5?
1	2	3	4	5	6	7
everyday			weekly			never

My Ecological Footprint - Worksheet	
Name	Date
15. Use the space below to add up all the numb your overall ecological footprint score. Then below to see what your score means.	

# **Ecological Footprint - Data Analysis**

Once you have tallied your results, find where your number sits in the table and read about your ecological footprint. Discuss your class data.

0 - 19	20 - 39	40 - 59	60 - 79	80 - 100
You have a very low ecological footprint. In fact, if everyone on Earth had a footprint in this range the earth wouldn't be in trouble.	Your ecological footprint is small enough that it will reduce the growth of ecological destruction but it will not provide a long-term solution to the problem.	You have an average ecological footprint. Remember that even though it is average, this number must be reduced.	Your ecological footprint is larger than average. You might consider how you can change your actions to reduce this number.	A number this high means you are living way beyond where you should be in order to protect the earth. Find ways to reduce your number now.




# SPAGEGRAFT

# **DESIGN TASK**

#### The Scenario:

Look up at the stars! An alien needs to get back to his home planet. He needs you to build him a spacecraft that will take him safely back to his home.



#### The Process:

Follow the Engineering Design Process to help you to complete this task.

- 1. Ask questions What is the problem? Are there any challenges?
- 2. Imagine it Brainstorm your ideas. Pick the best one!
- 3. Plan it Make a list of materials. Draw a labelled diagram.
- 4. Create it Follow your plan. Create a model if possible.
- 5. Improve it Did it work? Can you make it better? What could be done differently?
- 6. Share it What changes need to be made? What do others think?

#### **Material Available:**

- paper plates
- cardboard tubes
- sticky tabs

- paper bowls
- coloured paper
- tape

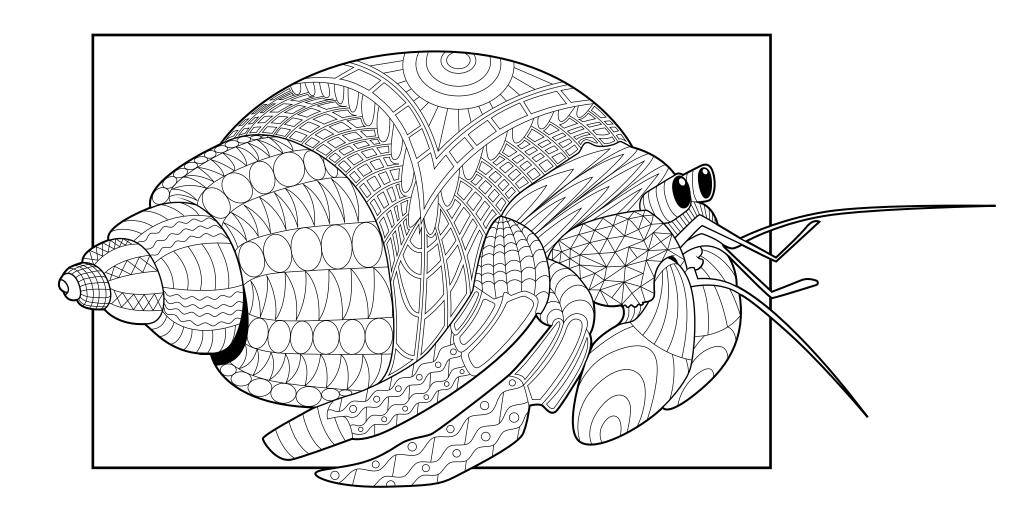
- paper cups
- coloured card
- aluminium foil

- paper straws
- egg cartons
- pipe cleaners
- glue



ame			Date	
Sp	acecraft Des	ign Task		
l am designing a:				
. I will need the followir	ng materials:			
•	•			
•	•			
•	•			
•	•			
•	•			
•	•			
	shallad Diamana af NA			
Li	abelled Diagram of M	y Spacecraft		

Open





# THE COSMIC DANCE OF THE SUN, EARTH . . AND MOON .

# **INSTRUCTIONS**

0

0

#### AIM

0

To create a model which demonstrates the interplay of the sun, planet Earth and the moon.

#### **MATERIALS**

1x sun, Earth and moon template

Coloured pencils or markers

2 x split pins

#### **INSTRUCTIONS**

- 1) Colour in the sun, Earth and moon on the template. (Note: These are not drawn to scale).
- 2) Carefully cut out each of the shapes.
- 3) Connect Earth to the sun by fastening the paper 'arm' connected to Earth to the back of the sun with a split pin.
- 4) Connect the moon to Earth by fastening the paper 'arm' connected to the moon to the back of Earth with a split pin.
- Demonstrate the movement of Earth and the moon by moving Earth around the sun and moving the moon around Earth.

